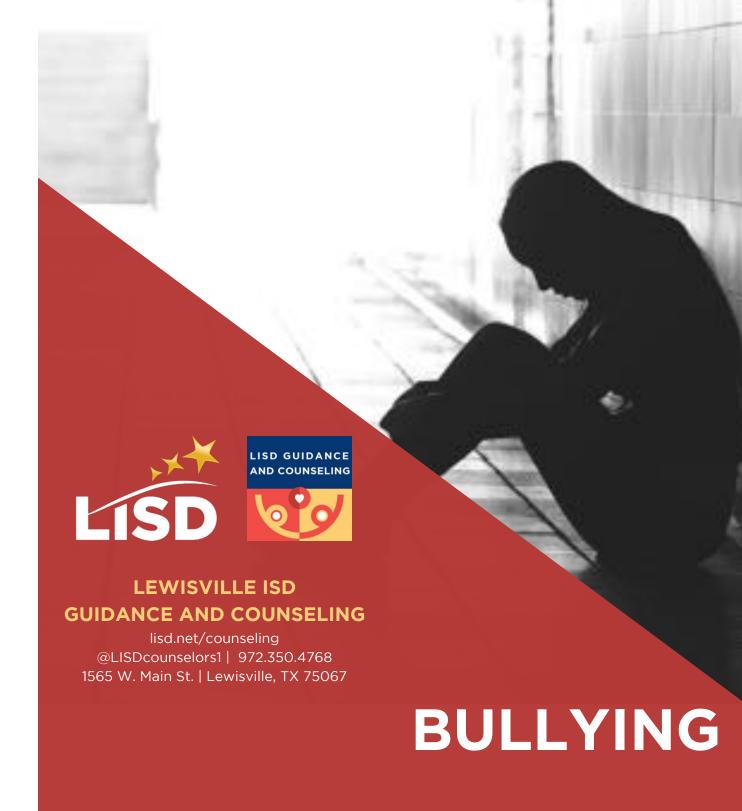
WHAT IS BULLYING?

Lewisville ISD defines bullying when a student (or group of students) engages in written or verbal expression through electronic means, physical conduct that occurs on school property, at a school-sponsored or school-related activity or in a vehicle operated by the district that:

- Has the effect or will have the effect of physically harming a student, damaging a student's property, or placing a student in reasonable fear of harm to the student's person or damage to the student's property; or
- Is sufficiently severe, persistent, and pervasive enough that the action or threat creates an intimidating, threatening, or abusive educational environment for the student.

This conduct is considered bullying if it:

- Exploits an imbalance of power between the student perpetrator and the student victim through written or verbal expression or physical conduct; And
- Interferes with a student's education or substantially disrupts the operation of a school.



WARNING SIGNS

Students who are bullied may:

- Have torn, damaged, or missing pieces of clothing, books, or other belongings
- Sudden unexplained injuries
- Have few, if any, friends
- Seem afraid of going to school, walking to and from school, riding the school bus, or taking part in organized activities (such as clubs or sports) with peers
- Take a long "illogical" route when walking to or from school
- Appear sad, moody, teary, or depressed when he or she comes home
- Complain frequently of physical problems
- Appear anxious and suffer from low selfesteem

Students who bully others may:

- Have a positive attitude toward violence
- Have a strong need to dominate and subdue other students and get their way
- Be impulsive, aggressive, or easily angered
- Lack empathy toward students who are bullied
- Have defiance and aggression toward adults
- Be involved in other anti-social or rulebreaking activities such as vandalism, delinquency, and substance abuse
- Have greater physical strength than that of others

DEALING WITH BULLYING

- 1. Report to an adult at home and at school.
- 2. Talk to a friend about it.
- 3. Remember, it's not your fault. You don't deserve to be mistreated. The aggressive student is the one with the problem.
- 4. Never retaliate. This often makes the situation worse, plus it will get you in trouble even if you didn't start it.

 Remember, once the aggressive behavior goes both ways, it's not bullying. It would more likely be referred to as "conflict."
- 5. Consider getting out of relationships where someone is continually hurting you. Friends don't make a habit of hurting each other.
- 6. When possible, avoid getting emotional (example-extremely angry) when someone teases you. This reaction is the reward for many who bully others. Try to be as indifferent as possible.
- 7. Get involved in school! Students who are connected are less likely to be bullied.
- 8. Go to your counselor. If you feel your safety (or the safety of someone else) is in question, report to your counselor and/or school administrators.

BE A POSITIVE BYSTANDER

It is estimated that 15 percent of students bully, 15 percent get bullied and the rest (bystanders) watch. Bystanders can play a huge role in the prevention of peer mistreatment.

Research from students who have been bullied say the following bystander behaviors are the most helpful:

- Spent time with me at school
- Talked to me at school; encouraged me
- Helped me get away from the situation
- Gave advice about what I should do
- Contacted me at home to encourage me
- Helped me tell an adult
- Encouraged me to report to an adult or reported for me

Source: violencepreventionworks.org

RESOURCES

Lewisville ISD: lisd.net

Stop Bullying:

stopbullying.gov

Teen Health:

bit.ly/DealWithBully

National Crime Prevention Council:

ncpc.org/cyberbullying

Internet Safety 101:

bit.ly/InternetSafety101

WHAT IS CHILD SEXUAL ABUSE?

Child sexual abuse happens when a child is tricked, forced or manipulated into sexual contact. This includes phone and internet contact with obscene/sexual content, fondling, intercourse, oral/genital contact, prostitution and pornography.

WHAT IS CHILD SEX TRAFFICKING?

Child sex trafficking is one of the most common types of commercial sexual exploitation of children and is a high priority at the National Center for Missing & Exploited Children.

Keeping your kids safe:

- Open, non-judgmental communication at home
- Know who your children are spending time with and where, including any adults they may come into contact with at friends' homes
- Monitor, know and discuss what your children are doing, where are they going and who are they talking to online
- If something doesn't seem right, ask questions and get help



SYMPTOMS OF SEXUAL ABUSE

Physical

- Discomfort or pain in genital area
- Urinary infections
- Vaginal, rectal, penile discharge or bleeding
- Unusual/offensive odors

Emotional

- Significant personality change
- Anger, hostility, aggressiveness
- Depression, crying episodes
- Suicidal, talks of death and dying

Behavioral

- Unusual interest in (or fear of) all things of a sexual nature
- Seductive or promiscuous behavior
- Sexual acting out
- Change in eating or sleeping habits
- Change in school performance/behavior

PREVENTION

Education is the best way to prevent your child from becoming a victim. Teaching your child not to "talk to strangers" is simply not adequate. Most children are molested by someone known to them and children are susceptible to clever lures developed by intelligent offenders who understand a child's thinking.

Children should be educated to recognize these lures:

- The offering of gifts, candy, money, bribes
- Appealing to the child's sense of helpfulness such as asking for assistance in finding a lost dog
- Offering a ride on a motorcycle, or sports car
- Telling them that their parents sent them to pick them up
- Telling them their parents were hurt in an accident and the hospital sent them to pick them up

Parents should also teach their children about their bodies and about appropriate and inappropriate touching:

- 1. Teach your child that his/her body belongs to them and they have the right to say, "No" to anyone who touches them.
- 2. Tell your child that you want them to come to you if anything happens that makes them feel uncomfortable and that you won't be angry no matter what happened (even if they got into trouble because they broke a rule).
- 3. Do not teach your child blind obedience to adults teacher, babysitter, etc., if they ask them to do something they know or think is wrong.
- 4. Teach your child the correct names of their body parts and that they don't have to be embarrassed to talk to you about their private areas.

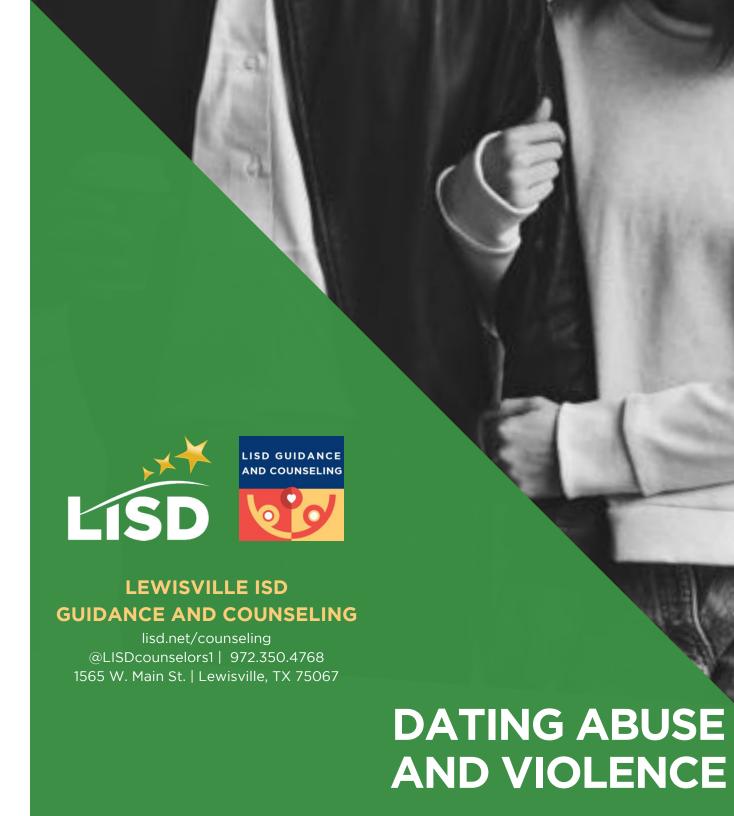


WHAT IS TEEN DATING VIOLENCE?

Unhealthy relationships can start early and last a lifetime. Teens often think some behaviors, like teasing and name-calling, are a "normal" part of a relationship. However, these behaviors can become abusive and develop into more serious forms of violence.

Teen Dating Violence is defined as the physical, sexual, psychological or emotional aggression within a dating relationship, including stalking. It can occur in person or electronically and might occur between a current or former dating partner.

Teen dating violence is widespread with serious long-term and short-term effects. Many teens do not report it because they are afraid to tell friends and family. The 2015 National Youth Risk Behavior Survey found that nearly 12 percent of high school females reported physical violence and nearly 16 percent reported sexual violence from a dating partner in the 12 months before they were surveyed. For high school males, more than 7 percent reported physical violence and about 5 percent reported sexual violence from a dating partner.



WHY DOES TEEN DATING VIOLENCE HAPPEN?

Teens receive messages about how to behave in relationships from peers, adults, and the media. All too often these examples suggest that violence in a relationship is normal, but violence is never acceptable. Violence is related to certain risk factors. The risk of having unhealthy relationships increases for teens who:

- Believe that dating violence is acceptable
- Are depressed, anxious, or have other symptoms of trauma
- Display aggression towards peers or display other aggressive behaviors
- Use drugs or illegal substances
- Engage in early sexual activity and have multiple sexual partners
- Have a friend involved in teen dating violence
- Have conflicts with a partner
- Witness or experience violence at home

Communicating with your partner, managing uncomfortable emotions like anger or jealousy and treating others with respect are a few ways to keep relationships healthy and nonviolent. Dating violence can be prevented when teens, families, organizations and communities work together to implement effective prevention strategies.

Source: CDC:

cdc.gov/violenceprevention/intimatepartnerviolence/teen_dating_violence.html

WARNING SIGNS

Being able to tell the difference between healthy, unhealthy and abusive relationships can be more difficult than you would think. No two relationships are the same, so what's unhealthy in one relationship may be abusive in another. Although there are many signs to pay attention to in a relationship, look for these common warning signs of dating abuse:

- Checking cell phones, emails or social networks without permission
- Extreme jealousy or insecurity
- Constant belittling or put-downs
- Explosive temper
- Isolation from family and friends
- Making false accusations
- Constant mood swings towards you
- Physically inflicting pain/hurt in any way
- Possessiveness
- Telling someone what they can and cannot do
- Repeatedly pressuring someone to have sex

CONSEQUENCES

As teens develop emotionally, they are heavily influenced by experiences in their relationships. Healthy relationship behaviors can have a positive effect on a teen's emotional development. Unhealthy, abusive, or violent relationships can have short- and long-term negative effects on a developing teen. Youth who experience dating violence are more likely to experience symptoms of depression and anxiety; engage in unhealthy behaviors, such as using tobacco, drugs, and alcohol; exhibit antisocial behaviors; or think about suicide.



RESOURCES

Break the Cycle:

breakthecycle.org

Denton County Friends of the Family 24-hour Crisis Line:

(940) 382-7273 or (800) 572-4031

National Dating Abuse Helpline:

1-800-656-HOPE (4673)

Texas Department of Family and Protective Services 24-hour Family Violence Hotline:

1-800-252-5400 | loveisrespect.org

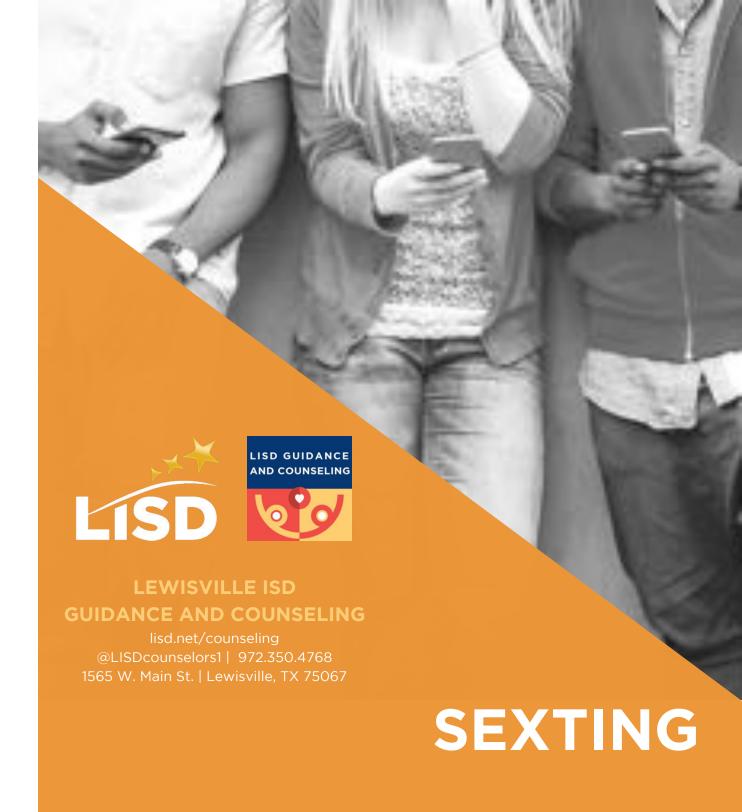
WHAT IS SEXTING?

Sexting is generally defined as the sending or receiving of sexually explicit or sexually suggestive images or video via a cell phone.

In Texas, the definition is much broader. Sexting includes any possession and/or electronic transmission by a minor (age 17 and under) of visual material capturing a minor engaged in sexual conduct, which includes still photographs of private body parts.

RESOURCES

netsmartz.org thatsnotcool.org beforeyoutext.com



THE RISKS

Teens may not believe or be able to foresee a situation in which the person they send a sext chooses to share that image with others. However, it does happen and the consequences can be academically, socially and emotionally devastating.

Teens that sext may:

- Get in trouble at school: Teens caught sexting at school have been suspended and removed from athletic teams
- Be ostracized, bullied or harassed within their schools or communities
- Miss out on future opportunities if the image is seen by college admissions officers or potential employers
- Get into legal trouble: In extreme cases, teens have been charged for sexting images of themselves or other minors



CONSEQUENCES

LEGAL

- Arrest
- Jail time up to 1 year
- Fine of up to \$4,000
- Court costs and attorney fees
- Community service up to 200 hours
- Court-ordered "Sexting" educational program attendance with your parents
- Cell phone and/or computer confiscated by police
- A criminal record

SOCIAL

- Potential sharing well beyond intended audience (worldwide)
- Embarrassment
- Bullying from peers
- School expulsion
- Loss of extra-curricular school activities
- Negative effects on relationships
- Stereotyped by peers
- Psychological effects could include depression and thoughts of suicide
- Potential loss of future educational and employment opportunities

WHAT CAN YOU DO?

- 1. Think of the consequences of taking, sending or forwarding sexually suggestive pictures of someone underage, even if it's you.
- 2. Never take pictures of yourself that you wouldn't want everyone your classmates, your teachers, your parents, your family or your employers to see.
- 3. Before sending, remember that you have no control where this image goes. What you send to your boyfriend or girlfriend could end up with their friends, and their friends and their friends.
- 4. If you forward a sexual picture of someone underage, you are responsible for this image as the original sender. You could face child pornography charges, go to jail and negatively affect your future.
- 5. **REPORT!** If you receive a text, image or video that could be considered sexting, do NOT forward it or show the image to anyone. Contact a trusted, responsible adult to help.

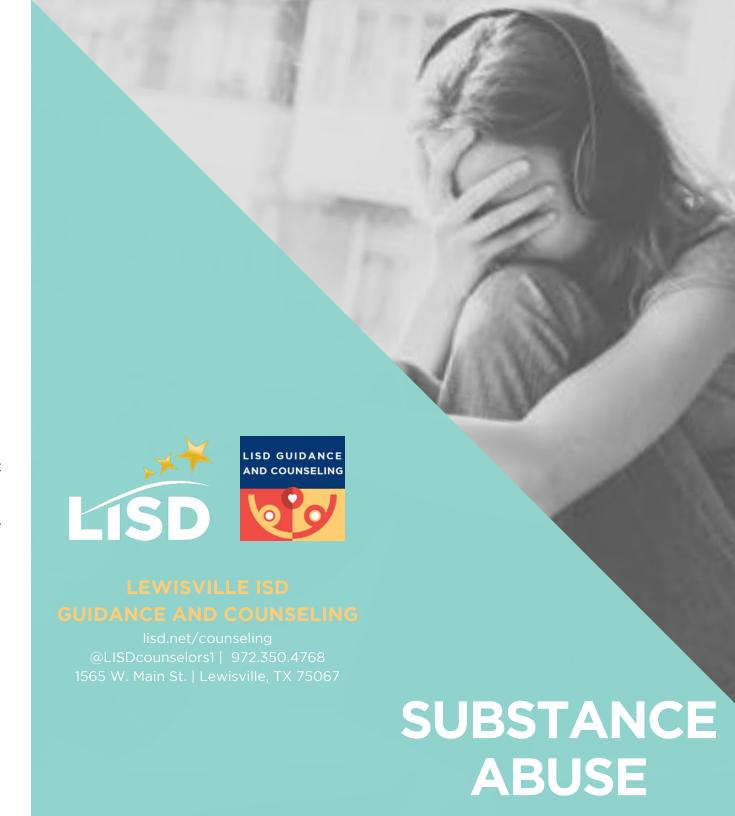
SUBSTANCE ABUSE

In Texas, alcohol remains the most commonly-used substance among students. In 2014, 50.5 percent of students reported that they had used alcohol at some point in their lives. In 2016, the number was 52.7 percent. Past-month alcohol use also increased from 21.2 percent in 2014 to 28.6 percent in 2016.

Tobacco use among students increased as well. Lifetime use of any tobacco product increased from 22.4 percent in 2014 to 30.4 percent in 2016. Past-month use of tobacco was 8.4 percent in 2014 and 14.5 percent in 2016.

Marijuana remains the most widely-used illicit drug among Texas youth. However, lifetime marijuana use decreased from about 23.2 percent of students in 2014 to 20.8 percent of students in 2016. In 2014 past-month use of marijuana was reported by 9.1 percent of students, as compared to 12.2 percent of students in 2016.

Source: Texas Department of State Health Services, Drug Facts among Texas Youth 2016



WARNING SIGNS

Alcohol and drug users often try to conceal their symptoms and downplay their problem. If you're worried that a family member might be abusing drugs, look for the following warning signs:

Psychological

- Unexplained change in personality or attitude
- Sudden mood swings, irritability or angry outbursts
- Periods of unusual hyperactivity, agitation, or giddiness
- Lack of motivation; appears lethargic or "spaced out"
- Appears fearful, anxious, or paranoid with no reason

Behavioral

- Drop in attendance and performance at schoo
- Unexplained need for money; may borrow or steal to get it
- Engaging in secretive or suspicious behaviors
- Sudden change in friends, favorite hangouts, and hobbies
- Frequently getting into trouble (fights accidents, illegal activities)

Physical

- Bloodshot eyes, pupils larger/smaller than usua
- Changes in appetite or sleep patterns
- Sudden weight loss or weight gair
- Deterioration of physical appearance, persona grooming habits
- Unusual smells on breath, body or clothing
- Tremors, slurred speech or impairec coordination

WHAT CAN PARENTS DO?

- Talk and listen to your child about dangers of drug use and start early. Even a child in elementary is able to engage in conversations about staying healthy. Share your love by keeping your child safe.
- Learn the facts about the harmful effects of drugs. Discuss the effects on the brain and body and correct any wrong beliefs your child may have, such as "Everybody is doing it." Discuss legal issues, too.
- Provide guidance and clear rules about not using drugs.
- Get involved in your child's life and encourage participation in family, school, and volunteer activities. Time together helps your child feel valued, safe and connected.
- Monitor your own substance use. A parent's actions truly speak louder than words.
- Know your child's friends and their families. Remind your child that true friends support each other's values.
- Know your child's location at all times.
- Help your child learn different ways to resist negative peer pressure, such as saying, "No thanks, my parents would get really mad at me."
- Trust your gut. If you suspect drug or alcohol use, talk with your child about your concerns. Contact a substance abuse specialist or your child's school counselor. This will remain confidential.

RESOURCES

Above the Influence:

abovetheinfluence.com

National Institute on Drug Abuse:

drugabuse.gov

Partnership for Drug-Free Kids:

drugfree.org, medicineabuseproject.org

Substance Abuse & Mental Health Services Administration:

samhsa.gov

U.S. Drug Enforcement Administration:

dea.gov

The Phoenix House of Dallas:

phoenixhouse.org/locations/texas

Nexus Recovery Center of Dallas:

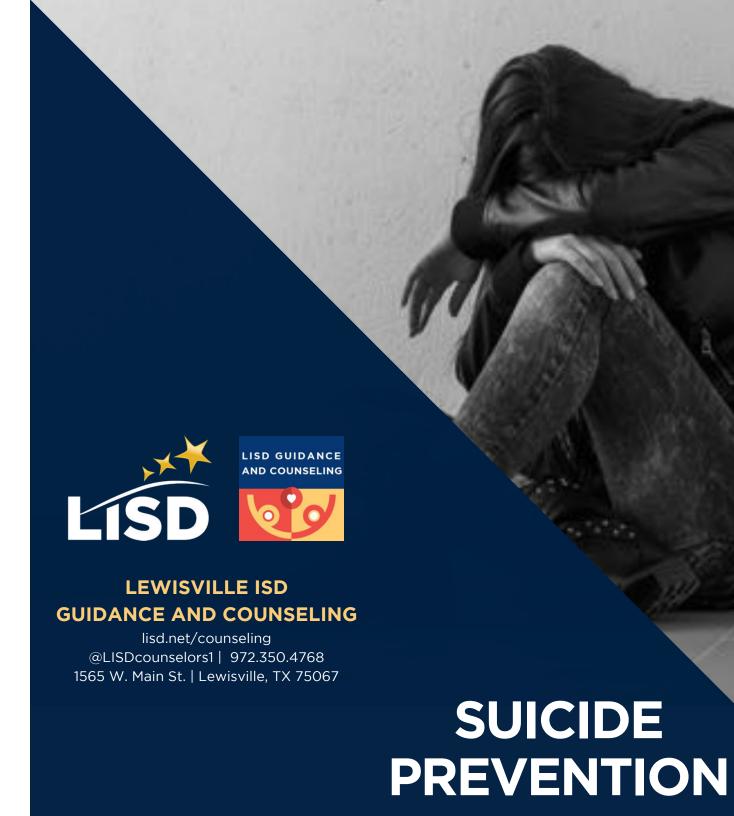
nexusrecovery.org



SUICIDE PREVENTION

In Texas, suicide is the second leading cause of death for ages 10-24 and there were 491 deaths by suicide in 2014 for ages 10-24 according to the Texas Dept. of State Health Services. There were 107 deaths by suicide in 2014 for ages 10-24 and 732 Total Deaths by suicide in 2014 for all ages in 11 counties of North Texas.

732 deaths by suicide affected 13,176 "loss survivors" in North Texas in 2014. Loss survivors are identified as the close friends and family members who are grieving the death.



WARNING SIGNS

- Feelings of sadness or hopelessness
- Anxiety
- A decline in school performance
- Loss of interest in social and sports activities
- Sleeping too little or too much
- Changes in weight or appetite
- Giving away treasured possessions
- Inability to concentrate or think clearly
- Discouragement about the future
- An increase in drug or alcohol use
- Talk of "going away" or wanting to end it all
- Suddenly becoming very cheerful and happy after being depressed for a period of time

GETTING HELP

For Teens

- Take your friend's actions seriously
- Talk to an adult you trust, and don't be alone in helping your friend
- Convince your friend to call the Crisis Line and talk to someone. Crisis Line Number: 214.828.1000 | National Hotline: 800.273.TALK
- Never leave someone alone if they are threatening suicide. Call 9-1-1 or take the person to an emergency room or walk-in clinic at a hospital.

For Parents

- Support your child (listen, do not criticize, remain connected)
- Get your child immediate help (find a mental health or medical professional)
- Become informed (internet, local support group, library)
- Convince your child to call the Crisis Line: 214.828.1000 | National Hotline: 800.273.TALK
- Never leave someone alone if they are threatening suicide. Call 9-1-1 or take the person to an emergency room or walk-in clinic at a hospital.

Source: The Suicide and Crisis Center of North Texas | https://www.sccenter.org/

RESOURCES

Denton County MHMR:

940-381-5000

Suicide and Crisis Center of North Texas:

214-828-1000, 800-273-8255, sccenter.org

National Suicide Prevention Hotline:

1-800-784-2433

Go Ask Alice!:

goaskalice.columbia.edu

The Trevor Project:

thetrevorproject.com

